Trailed mulch seed drills TERRASEM



Perfect, efficient sowing



97+243.EN.1121

For the highest flexibility



In addition to optimum soil and weather conditions, choosing the right seed drill technology is essential for perfect seed emergence. PÖTTINGER'S TERRASEM mulch drilling concept combines tillage, consolidation and drilling in a single machine: the perfect combination of high output, the greatest reliability and precision seed placement to meet your requirements.

Table of contents

The new TERRASEM	4-5
Pneumatic mulch seed drills Efficient sowing for perfect seed emergence Optimum seedbed Maximum utilisation thanks to full flexibility with WAVE DISC Coulter expertise for the perfect seed slot Wide range of applications	6-7 8-11 12-17 18-21 22-23 24-29
TERRASEM CLASSIC mulch seed drills without tillage tools	30-35
TERRASEM mulch seed drills	36-39
TERRASEM FERTILIZER with direct fertilisation	40-45
TEGOSEM cover crop sowing unit	46-47
All the advantages at a glance	48-49
Digital agricultural technology	
Our input – your output Intelligent operation	50-51 52 53
Accessories / Technical data	
Exact metering for every type of seed Accessories Technical data MyPÖTTINGER / ORIGINAL PARTS	54-55 56-57 58-59 60-61

All information on technical data, dimensions, weights, output, etc. and the images shown, are approximate and are not binding.

The machines shown do not feature country-specific equipment and may include equipment that is not supplied as standard, or is not available in all regions. Your PÖTTINGER dealership would be pleased to provide you with more information.

The new TERRASEM



Our answer to the latest market requirements

The demand from the field: a machine that is even more reliable and is designed to offer the highest level of userfriendliness. In addition, the flexibility of the seed drill is engineered to maximise efficiency.

Our solution: The new TERRASEM machines made by PÖTTINGER. With the new X-configuration of the tillage tools,the straight running of the machine is 100 percent guaranteed. The seed placement depth is adjusted centrally without having to leave the cab. New, larger seed hoppers increase output. One machine with 3 different sowing material configurations and a choice of seed placement points increase operational flexibility.

TERRASEM – the all rounder for every situation

This newly designed seed drill with passive seedbed preparation delivers an impressive performance with its precision universal metering and perfect coulter system to guarantee exact seed placement.Flexible operation and the ability to process 3 components simultaneously at a consistently high output translates into optimum drilling for the best seed emergence.

Each feature on PÖTTINGER's TERRASEM is designed to increase productivity. At the end of the day you increase your profit.

- Highly flexible with pressurised hopper system for successful sowing
- Robust construction with maximum output
- Coulter technology for large area output and a uniform, clean seed slot
- Suitable for mulch and direct mulch drilling as well as on ploughed fields
- Maintenance-free tillage tools and coulters

Pneumatic mulch seed drills

The soil is the basis for agriculture and forestry and is one of the world's most important yet limited resources. Soils are the essence of our life since they provide the basis for nutrition for us and our livestock. Healthy soil is the prerequisite for optimising your yield.

There are many factors involved in sowing. The optimum sowing time depends on the type of plant, the duration of sunshine, and on temperature. These factors influence, among other things, the choice of variety in crop production and crop rotation. Only exact and uniform seed placement combined with optimum covering of the seed guarantees homogeneous seed germination.





Pure flexibility

Multiple sowing options

Single shoot, double shoot and double shoot-mix are the key to perfect emergence. Depending on your soil conditions and crop rotation, the TERRASEM FERTILIZER models allow you to choose between drilling seed only, seed with fertiliser or two different seed mixtures and additional components such as micro-granulate or a companion crop.

- Single Shoot: Contact banding / seed mixture
- Double Shoot: Mid-row banding
- Double Shoot Mix: Combination of single and double shoot

Trailed mulch seed drill

Maximum output

The trailed seed drills are available in working widths of 3 and 9 metres. Thanks to the disc harrow as a leading tillage tool, the machine is ideal for mulch drilling, for direct drilling and the CLASSIC machines are ideally suited for drilling on ready-to-seed fields.

High working speeds with the best seed placement accuracy and large working widths, adapted to your conditions make this a powerful machine for universal applications.

Pneumatic mulch seed drills







Perfect, efficient sowing for the best emergence



Successful sowing

It is essential that each individual plant has the space it needs. Growth is determined by the soil conditions, light, water and nutrients. You lay the foundation for a successful harvest when sowing with your new TERRASEM seed drill.

Optimum plant density

The proven coulter rail with DUAL DISC coulter system ensures an ideal plant density for your crop. With a row spacing of 12.5 cm, optimum plant development is ensured and weeds are largely suppressed.

Exact seed placement

Even in difficult conditions and at high speeds, the interplay between the tyre packer, double-disc coulters and the coulter pressure results in exact seed placement.

- Row spacing of 12.5 cm for the best plant distribution density (optional 16.7 cm available)
- Large coulter disc diameter of 380 mm for a tidy seed slot and maximum service life
- Coulter offset of 320 mm ensures reliable seed placement even with high volumes of organic matter
- Up to 120 kg coulter pressure on the seed coulters and up to 180 kg on the FERTILIZER PRO coulters
- Four-linkage suspension for optimum ground tracking of the coulter rail under the most difficult conditions







Flexible tyre packer

The high volume combined tyre packer is positioned between the disc harrow and the seed coulters. The machine turns on the packer at the headland and runs on 4 packer wheels when driving on the road. Thanks to the suspension of the coulter rail with the four-linkages connecting it to the packer, a constant coulter pressure is achieved over the entire working width.

On the folding three-section seed drills with a working width of 6 metres upwards, the packer follows the contours of the soil, ensuring precise ground tracking in every position, lengthways and crossways.


- The tyre packer is the central guide unit on all models
- Hydraulic preloading of the frame sections on folding TERRASEM V machines
- Frame sections have a freedom of movement in both up and downwards directions of 4°
- The offset position of the tyre packer wheels guarantees smooth running smoothness both in the field and during road transport

Conserving soil at headlands

In practice, TERRASEM mulch seed drills stand for best soil conservation and highest manoeuvrability in the field.

- Perfect consolidation before sowing with wide 17 inch tyres and 3 or 4 seed slots per tyre
- The machine is supported by all wheels at the headlands, the chassis remains in the same position with the disc harrow and coulter rail raised
- Each packer wheel is individually mounted, this prevents smearing of the soil surface at the headland
- Tandem effect due to offset position of the tyres
- Minimises bulldozer effect with packer wheel diameter of 900 mm

Perfect, efficient sowing for the best emergence



Ground tracking – the be-all and end-all

Our PÖTTINGER mulch seed drills deliver impressive ground tracking performance. The tillage tools, the packer and the intelligent coulter rail optimally follow every ground contour.

The result: The best ground tracking over the whole working width.

Three-part design

The three-section design of the TERRASEM V models ensures uniform tillage across the whole working width. Middle section – left frame section – right frame section.

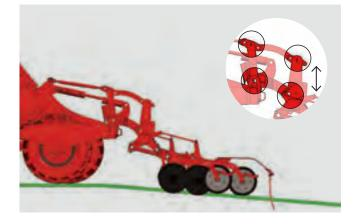
Precise contour tracking

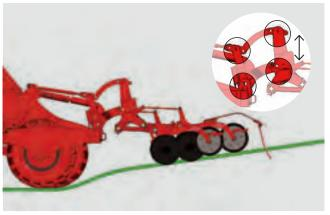
These frame sections are preloaded using hydraulic accumulators to ensure equal pressure distribution in any working position over the whole working width. The machine can adapt perfectly to undulations in the ground thanks to the pressure applied.

On TERRASEM models with a working width of 6 m upwards, optional jockey wheels ensure exact depth control and ground sensing of the leading tillage tools.

- Uniform working depth across the entire working width is guaranteed
- Consistent placement depth thanks to the three-point linkages on the coulter rail

TERRASEM V





Contour adaptation perfected

By attaching each section via a 3-point linkage on to the packer frame, each coulter section is free to follow the ground contours.

- The coulter sections can adapt to uneven ground in the direction of travel.
- When driving over a bump, the coulter rail is not lifted but remains at the same seed placement depth.
- The coulter pressure also remains unchanged.

Four-joint mounting ensures independence

The four-joint 3-point design connects the coulter rail with the packer frame and allows the coulter rail to adjust independently to the ground contours.

The freedom of movement of the coulter rail delivers the following benefits even in the most difficult conditions:

- Optimum germination conditions
- Uniform coulter pressure and seed placement even in hilly terrain
- Homogeneous plant distribution in the field resulting in better yield

Optimum seedbed



Optimum seedbed

You can integrate PÖTTINGER TERRASEM machines into any seedbed preparation concept – unique ground tracking and uniform depth placement are always guaranteed.

Tillage tools: Everything you need, and more

A flexible selection of tillage tools allows you to equip the machine to suit your requirements.

- On the high quality compact disc harrow for mulch drilling conditions you can choose between plain or scalloped concave discs
- For water-saving loosening of the soil in strips, you can also choose the WAVE DISC.

If you do not need tillage tools on the seed drill because the soil is already cultivated, then the TERRASEM CLASSIC series is your perfect choice.





Intensive and precise tillage

For maximum cost effectiveness: a well-prepared seedbed thanks to optimised disc harrow intensity.

- A uniform working depth is a prerequisite for optimum germination of the seed.
- The disc harrow can also be used in heavy soils and large quantities of harvest residues. The focus here is on incorporation and crumbling.

Exact ground tracking lengthwise and crosswise

Optimum ground tracking is an essential part of soil cultivation. The set pressure on the side frame sections as the rear roller follows the contours of the terrain ensures exact ground tracking in every position across the whole working width.

- Precise ground tracking with a consistent coulter pressure is achieved thanks to the parallel coulter linkage
- The tillage tools are guided with precision by the packer chassis.

Optimum seedbed



Fully fledged disc harrow for precision tillage

On our TERRASEM mulch seed drills, soil preparation is taken care of by a two-row disc harrow with plain or scalloped discs.

The maintenance-free, rubber-mounted 510 mm diameter discs loosen and move the soil across the entire working width. Discs at +15° in the direction of travel and +7° vertical angle for reliable soil penetration to create an optimum seedbed with fine-structured soil at seed slot level. Large volumes of harvest residues are mixed with the soil and at the same time the threat of weeds is reduced.

Convenient operation without crabbing

A new configuration of the tillage tools ensures that the machine works one hundred percent in a straight line. The disc harrow as well as the fertiliser coulters (FERTILIZER machine) and seed coulters are mounted in an X configuration.

A central additional WAVE DISC in the rear section of the discs guarantees full-surface movement.

Further advantages:

- Infinitely-variable hydraulic depth adjustment and the first row of discs can be adjusted mechanically, independently of the second row
- Spring-loaded edging boards on both sides ensure a uniform surface finish.



Maintenance-free disc bearings

The special twin-race taper bearings have been adopted from the construction machinery industry. Ruggedness and reliability are guaranteed as a result and shock loads are absorbed effortlessly.

- The sealed, twin-race taper bearings are maintenance-free.
- A labyrinth seal provides the best protection for the bearing.
- A metal cover encapsulates the labyrinth seal for additional protection.



NONSTOP stone protection for reliability and durability

Proven over many years in the field and maintenance-free.

- 40 mm-thick rubber mounting elements
- The clamping brackets are mounted on a thick-walled box section frame.
- Four rubber elements provide a high level of tension to ensure the discs penetrate the soil reliably.



Track eradicator discs

The optional pairs of discs behind the tractor wheels are depth adjustable.

- These intensively remove heavily compacted wheel marks to create a uniformly level surface.
- It's easy to set the working depth
- Overload protection provided
- Lifted simultaneously with the disc harrow at the headland

Optimum seedbed



Additional tools for perfect levelling

Optional track eradicator tines can be fitted to break up compacted tractor wheel marks.

An optional front board can be installed to compensate for uneven ground in front of the disc harrow. Additional levelling in front of the tyre packer can be carried out by a levelling board.

Spring loaded track eradicators for better working results

In ideal feature for loosening and breaking up hard and compacted tractor marks.

- The reversible point is coated with hardened metal in the wear zone.
- Each individual track eradicator is protected against overloading by a spring.
- The working depth of the eradicator tines is easily adjusted.
- Raised at the same time as the disc harrow at the headland.
- On areas with a well-prepared seedbed the intensity of the disc harrow can be reduced, which in turn reduces the power requirement.
- Long service life thanks to tungsten carbide coating
- 3 versions with 1, 2 or 3 tines per track



The front board

- The front board ensures perfect levelling when used in ploughed fields.
- Good flow even with large quantities of harvest residues
- Hydraulically infinitely adjustable at a maximum working depth of 40 mm



The levelling board

- The levelling board in front of the tyre packer also promotes a fine tilth structure.
- As the flow of soil behind the disc harrow is slowed down, it is directed downwards in front of the packer.



Levelling paddles in front of the seed coulters

- Levels ridges between the tyres on light, sandy soil
- The angle and height of the tines can be adjusted individually.
- Adjusted without the need for tools
- Resistant to stones and harvest residues – each tine on its own spring
- Is raised at the headland and for road transport

WAVE DISC – LOW DISTURBANCE thanks to vertical soil cultivation



Extreme versatility

Cost effective, extremely versatile and convenient – this is the PÖTTINGER WAVE DISC cultivation system for seedbed preparation.

In dry regions or in humid areas – all the WAVE DISC system's advantages come into play to make it the perfect example for reduced soil cultivation while increasing yield. Completely in-line with LOW DISTURBANCE tillage – vertical soil cultivation.

Handles even the most difficult conditions

The PÖTTINGER WAVE DISC system is ideal for difficult soil conditions that require reduced tillage. The key to correct seed placement is the correct working depth.


WAVE DISC - for minimum tillage

The WAVE DISC cultivates the soil in water-saving strips: only the region either side of the seed slot approx. 45 mm wide is worked. The rest of the surface remains untouched, the residual moisture in the strips in between helps the seed to germinate.

Makes your work easier

The working depth is infinitely-variable set by a hydraulic system on the WAVE DISC system. Additional WAVE DISCs behind the tractor wheels can be set individually to the seed depth and the depth of the tractor wheel marks.

- Hole matrix with 5 positions
- Adjusted without the need for tools
- Disc mounting easy to handle during adjustment
- Four discs per track



"Conserving the water in the ground."

"We farm 250 hectares on our own land and drill 700 hectares for third parties as a contractor. We use a TERRASEM C6 WAVE DISC, so we are very flexible in terms of different site conditions. In spring weather conditions, more homogeneous germination is achieved on loam soils. With the WAVE DISC system we conserve the water in the soil. What is more, herbicides work better because the crop protection film remains on the areas of the soil surface that are left intact." – Florent Earl Cadieu, Charnizay

Impressively flexible

The machine can be used for a wide range of applications because it can also be used to sow several types of seed at the same time. Florent Earl Cadieu's farm, for example, sows barley with a row spacing of 12.5 cm along with alfalfa with a row spacing of 25 cm. The aim is to harvest the barley in the first year, and the alfalfa seeds the following year during the first cut.

Florent Cadieu also deposits fertiliser when sowing other plants to stimulate the roots as they develop. This ensures that the plants are more resilient in the event of a prolonged dry period.

WAVE DISC - LOW DISTURBANCE thanks to vertical soil cultivation



Working cost effectively

- Low draft thanks to reduced tillage intensity
- Reduced power requirement less soil movement
- Reduction in erosion conserves soil structure
- Possible to sow earlier in spring, even in wet conditions
- Water saving system

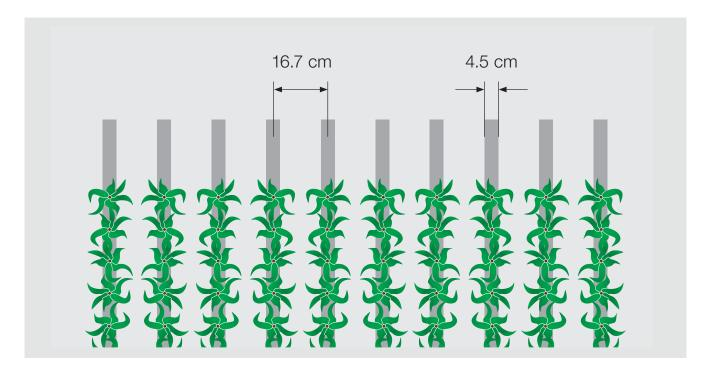
Suppresses erosion

Low disturbance tillage leaves behind a lower proportion of loosened soil and a smaller cultivated area.

- Less risk of ponding during heavy rain
- Reduced sifting of fine soils in strong winds

Works in any conditions

The maintenance-free WAVE DISCs have a diameter of 510 mm and are available with row spacings of 12.5 cm or 16.7 cm. A row spacing of 16.7 cm is recommended for regions with extremely heavy, wet and sticky soil conditions.







The PÖTTINGER WAVE DISC system is ideal for difficult soil conditions that require reduced tillage.

Dry region:

- Water saving strips, only the region either side of the seed slot is moved.
- Suppresses evaporation thanks to partial surface soil cultivation

Humid area:

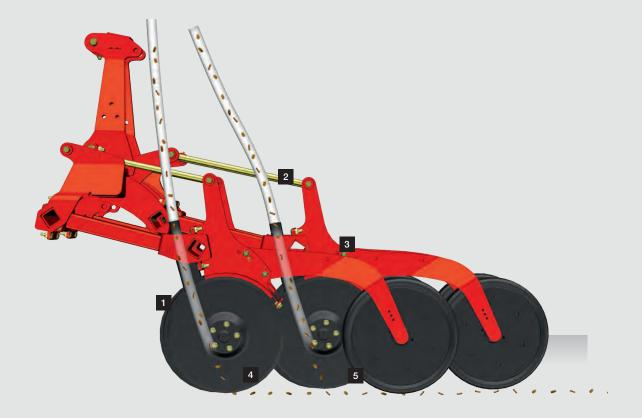
- Reduced soil movement and less movement of moist soil.
- No deep tools at seed slot level so no smearing



Arable hygiene - the new challenge

- The minimised soil movement creates poor germination conditions for light-dependent germinating weeds such as black grass and brome grass.
- The WAVE DISC low disturbance effect is particularly effective in minimising germination of weed seeds
- Herbicide film remains on intact surface of soil
- Saves resources thanks to fewer passes

Coulter expertise for the perfect seed slot



Coulter expertise for the perfect seed slot

Precision drilling is dependent on closely-matched coulters for opening the seed slot, placing the seed and covering the seed again. A well-formed seed slot is essential for successful drilling.

The guarantee for optimum placement and uniform germination – PÖTTINGER delivers exactly the right coulters for your needs. Harvest residues are cut through reliably even at higher driving speeds thanks to the offset disc coulters.

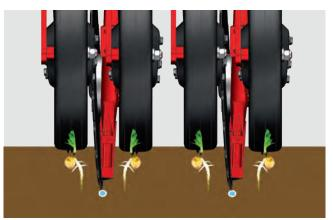
DUAL DISC coulters

The large diameter DUAL DISC coulters with a diameter of 380 mm cut right through surface trash to form a uniform, tidy seed slot.

- X-shaped configuration of the coulters mirrored arrangement
- Dynamic grain placement in a clean seed slot
- Coulter offset of 320 mm provides a large clearance and smooth material flow even with large amounts of organic matter
- Offset configuration of the coulter discs ensure the seed slot formation is narrow and retained
- Infinitely variable central adjustment of the coulter pressure between 40 and 120 kg
- Same-length coulter arms ensure identical coulter pressure on each unit
- Row spacing from 12.5 cm for the best plant distribution density (optional 16.7 cm)
- 100% sealed seed coulter bearings
- Convenient central, hydraulic adjustment of the coulter pressure and the placement depth of the coulter rail

Coulter pressure up to 120 kg Parallel linkage for exact placement depth Consistent coulter pressure thanks to same-length coulter arms Coulters offset by 320 mm for blockage-free operation Exact depth control and consolidation





Press wheels for uniform placement depth

5

Each disc coulter is mounted on an independent parallelogram to ensure excellent ground tracking - even at high travelling speeds.

- Large press wheels with a diameter of 380 mm
- Each of the disc coulters is guided by a press wheel to ensure a precise and uniform seed placement depth.
- In addition to depth control, the press wheels also ensure controlled consolidation of the soil and pressure on the seed.

Direct fertilisation or second type of seed FERTILIZER PRO fertiliser coulter

Fertiliser or a second type of seed is applied on the TERRASEM FERTILIZER models using the maintenancefree PRO single-disc fertiliser coulter. Fertiliser is applied behind the disc harrow using these coulters and positioned between two seed rows (mid-row banding).

- The PRO single-disc fertiliser coulter deposits fertiliser between the rows of seed at the same level as the plant root – wide rubber brackets on the box section frame prevent sideways movement to ensure precise row spacing.
- Precision placement saves fertiliser, minimises unproductive losses and promotes faster development of the root mass for optimum yield.
- The placement depth of fertiliser and seed can be set independently of each other.
- Instead of depositing fertiliser, other seed material can also be sown using the FERTILIZER PRO coulter.

Wide range of applications



Two metering systems

Depending on the choice of machine, two different metering systems are available. The seed drills with a single hopper are equipped with injector metering – TERRASEM 3000 to V 6000 D as well as V 8000 / V 9000, including all CLASSIC models without the FERTILIZER system.

All TERRASEM FERTILIZER double seed hopper machines are equipped with a pressurised hopper system. The two-part hopper with a fixed 60:40 partition can also be filled with 100 percent seed. Integrated pressure differential sensors ensure the reliability of the system.

Single Shoot – Double Shoot – Double Shoot Mix


On all machines with pressurised hoppers, it is possible to apply 2 different components such as seed/seed or seed/ fertiliser. In addition, a third component can be sown by the TEGOSEM.

Metering with the highest precision

The TERRASEM metering systems are designed for the highest possible precision and ensure that exactly the right amount of any given seed type is used, even in the most difficult operating conditions.

- The TERRASEM 3000 to V 6000 are fitted with one metering system the V 8000 and V 9000 have two metering systems.
- All TERRASEM models with double seed hoppers have two metering systems.
- Metering wheels can be changed quickly and easily, dependent upon seed rate and type.
- The metering unit is electrically driven, controlled via a radar sensor or ISOBUS signal from the tractor.
- Seed output can be set conveniently and easily directly from the cab between 0.8 kg and 420 kg per hectare.
- Pre-metering is installed as standard for full field coverage.







Smooth air flow

A high volume of air and a low air velocity protect the seed and any dressing against damage. Together with the precision metering system and large distributor heads, this system delivers uniform seed grain placement.

- Maximum effectiveness of seed and dressing is ensured
- Special distributor inserts can be used to alter the row spacing.
- On the 8 and 9 metre wide seed drills, both distributors are automatically lowered hydraulically during the folding process.

Optimum distribution to individual rows

The seed is fed uniformly to the distributor in an air stream that passes up the riser tube. The large diameter of the distributor guarantees precise lateral distribution of the seed into each of the coulter pipes.

It has never been so easy

PÖTTINGER attaches great importance to user-friendliness. As a result, calibration is easy.

- Practical catchment bag
- The calibration flap is monitored by a sensor
- A hopper emptying shutter ensures all the seed is conveniently emptied out of the hopper.
- Automatic seed flow reduction when tramlines are enabled
- Calibration at the press of a button
- Infinitely adjustable seed flowrate adjustment
- Changeable metering wheels for all seed types
- Hopper level measurement
- Fan and metering shaft monitoring
- Pre-metering for immediate start at headlands
- Seed library

Wide range of applications



IDS - flexibility that pays dividends

The unique IDS system (INTELLIGENT DISTRIBUTION SYSTEM) controls all outlets via the bus system. This opens up completely new capabilities in coulter pipe and tramline switching. Perfect for contract work and machinery rings.

All settings relating to tramline selection can be made easily and conveniently from the control terminal in the cab – no repositioning of hoses is necessary.

Choose any of the following:

- Tramline widths
- Track widths
- Special tramline switching
- Dual tramline systems
- Half width switching left and right
- Tramline rhythm can be selected independently of the seed drill width

Seed flow sensors for convenience and reliability


Seed flow sensors are available as an option positioned after the distributor head. The sensitivity of the sensors can be adjusted in three stages to match the seed material.

Constant and reliable feedback on seed flow is provided at the terminal.

The status of each coulter pipe is indicated by an LED directly on the sensor:

- GREEN: Sensor active and row OK
- RED flashing: Row blocked
- The coulter pipe number is indicated on the control terminal


IDS - INTELLIGENT DISTRIBUTION SYSTEM



The intelligent heart of the system

The IDS distributor head ensures uniform crop growth by maintaining a completely consistent seed count in all coulter pipes.


- 1 Riser tube with funnel-shaped outside conveys the seed material through the distributor head to the outlets.
- 2 The patented funnel system with controlled flaps feeds the seed back into the air stream.
- With active tramline switching the seed rate is automatically reduced – for a seed saving of up to 6 %
- Exact and even distribution across the whole width, even when tramlining



Flexible row spacing

With a standardised row spacing of 12.5 cm, you can generate different row spacings using distributor head inserts.

- Implemented for crops cultivated as root crops
- Can be expanded to row spacings of 25 cm / 37.5 cm / 50 cm / 75 cm depending on machine type and seed material
- Flexible use of the machine for a wide range of crops
- Shorter dwell time assures less damage to the seed in the distributor head and aids germination when sowing legumes




More features: Tramline switching

- 1 Depending on the distribution head specified, symmetrical, asymmetrical or individual tramline switching is possible, tramline rhythm is freely selectable and between 2 and 6 rows can be switched off per track.
- A fully equipped IDS distributor head is equipped with controlled outlets on all coulter pipes.

Half width switching

- 2 PÖTTINGER offers the following options for maximum flexibility even with symmetrical tramlines:
- Half width switching to the left or right with full IDS equipment
- Half width switching to the right only – the right half of the distributor head is equipped with controlled outlets.
- Half width switching activated using the terminal
- Seed rate is reduced automatically

Wide range of applications



Enhanced safety on the road

Not only do TERRASEM machines perform well in the field, they are also safe and easy to transport. With a transport width of 3 m, they are approved for the road at any time.


On the road the machine is transported on four wheels, the two centre wheels are raised automatically to improve stability, even on bumpy tracks. High driving speeds on the road are also no problem.

Smooth chassis in all conditions

Due to the 15 cm offset of each of the packer wheels, the machines run particularly smoothly. Unevenness both on the road and in the field is compensated by the tandem effect so the machines do not tend to jolt.

Air brakes or hydraulic brakes are available as an option for the weight-bearing pairs of road wheels, allowing maximum driving speeds of up to 40 kph.





Manoeuvrability at the headland

The purpose-specific mounting enables a turning angle of 90° for tight manoeuvres at the headland and during transport. The telescopic drawbar is also available with a ring hitch or hammerstrap coupling. These machines can therefore be fitted to any tractor.

- Thanks to their telescopic travel of +500 mm, you can run the tractor with dual wheels or wide tyres
- A drawbar extension is recommended in combination with track eradicators.

Generous seed hopper for high output

The hopper can easily be filled using a loader, big-bags or an optional hydraulic seed hopper auger. A roll over tarpaulin protects machines with injector metering from dust and rain. Machines with a pressurised hopper are fitted with a sealed metal cover.

- The standard side loading platform makes it easy to open the hopper cover to check filling progress.
- The mesh inside the seed hopper protects the metering system from foreign objects.
- Seed level monitoring of the hopper is standard.
- Injector metering: When the roll over tarpaulin cover is open, it is rolled up to save space and protect it from damage for a trouble-free filling process.
- Pressurised hopper metering: To provide the best loading access from all angles, the metal cover is lowered to the side.



Seed hopper auger for easy filling

A hydraulically driven universal filling auger for seed and fertiliser is available as an option.

- Convenient filling procedure with auger tube mounted in gimbals for easy handling
- Seed hopper volume can be utilised completely because auger outlet pivots over whole seed hopper area
- The auger is folded upwards and locked securely in place above the seed hopper during transport.
- High throughput capacity of up to 470 litres per minute.
- Made from cost effective, corrosion resistant stainless steel.


Mulch seed drills without tillage tools



TERRASEM V CLASSIC



Mulch seed drills without tillage tools



For rapid drilling in perfect conditions

The main criteria for developing the TERRASEM V CLASSIC models were smooth running and high output, in order to provide the best possible support to farms that carry out seedbed preparation in a separate step prior to drilling.

The crop cultivation advantage

The TERRASEM CLASSIC series is suited to minimum tillage as well as conventional tillage scenarios thanks to high coulter pressures, optional front board and FERTILIZER PRO coulters. The efficiency of the drilling process can be increased with the same power tractor by using larger working widths.

Distinct processes

The time window to allow the soil to dry between seedbed preparation and drilling is extended by using two distinct processes. A smearing of the seed slot is avoided. In addition, it is possible to focus on mechanical weed control during a dedicated tillage process.

High output

With a large seed hopper volume of up to 5,600 litres (optional) and increased driving speeds, optimum use can be made of the short sowing time windows.

TERRASEM V CLASSIC



Sowing on ploughed fields

Deployed with optional front board for optimum levelling.

- Additional levelling using a front board mounted ahead of the tyre packer ables the drill to be used on ploughed areas
- Optimum adaptation to different working conditions thanks to hydraulic depth adjustment
- Lumps of earth are pulverised and crushed
- The soil surface is levelled







Versatile applications thanks to low power requirement

The TERRASEM V CLASSIC series has a low power requirement thanks to its lighter construction. Lower power tractors can be used for drilling, increasing the flexibility of the farm's resources. Larger tractors can then be used for primary tillage.

Power requirement:

- V 4000 CLASSIC from 110 hp
- V 6000 CLASSIC from 150 hp
- V 6000 FERTILIZER CLASSIC from 160 hp
- V 8000 FERTILIZER CLASSIC from 220 hp
- V 9000 FERTILIZER CLASSIC from 250 hp

Water saving sowing method

Drilling in loose and frost-wilted cover crops possible in spring

- Thanks to coulter pressures of up to 120 kg per seed coulter, direct drilling is possible in spring
- Reduction of water losses thanks to a high degree of soil cover and lower evaporation
- Direct fertilisation possible using FERTILIZER models

FERTILIZER PRO fertiliser coulter for optimum growth

Precision direct fertilisation between two seed rows (midrow banding)

- Young plants provided with nutrients during the early stages of growth
- The scalloped single-disc coulter is guaranteed to enter the soil thanks to a coulter pressure of up to 180 kg
- Independent hydraulic depth adjustment for optimum placement of the fertiliser below the level of the seed
- Heavy harvest residues are shredded ahead of the coulter rail

Mulch seed drills without tillage tools



Lighter. Faster. Higher output.

With the new TERRASEM V CLASSIC models, PÖTTINGER offers smooth running and high output technology for covering large areas. The series is equipped without tillage tools and is designed for farms that use a separate seedbed preparation process.

TERRASEM CLASSIC	Working width	Seed hopper volume	Optional seed hopper volume	Row spacing	Number of coulters at 12.5 cm
V 4000	4.00 m	3,600 I	4,700	12.5 cm / 16.7 cm	32
V 6000	6.00 m	3,600	4,700	12.5 cm / 16.7 cm	48
V 8000	8.00 m	5,600 l	_	12.5 cm / 16.7 cm	64
V 9000	9.00 m	5,600 l	-	12.5 cm / 16.7 cm	72
TERRASEM CLASSIC	Working width	Seed hopper	Optional seed	Row spacing	Number of seed
with direct fertilisation		volume	hopper volume		coulters / fertiliser coulters at 12.5 cm
	4.00 m	4,200 l	5,600 I	12.5 cm / 16.7 cm	fertiliser coulters
fertilisation	4.00 m 6.00 m			12.5 cm / 16.7 cm 12.5 cm / 16.7 cm	fertiliser coulters at 12.5 cm
fertilisation		4,200	5,600 I		fertiliser coulters at 12.5 cm 32 / 16

TERRASEM V CLASSIC



The proven tyre packer provides the necessary consolidation ahead of the coulter to create perfect germination conditions for the seed. Consolidation is necessary because the soil has been loosened many times and needs to be connected to the moist subsoil in order to ensure the capillary action needed for water to reach the seed and provide the level of moisture required for germination.

Number of coulters at 16.7 cm	Pressure per coulter	Power requirement kW	Power requirement hp	Weight
24	40 – 120 kg	81 – 118 kW	110 – 160 hp	4,831 kg
36	40 – 120 kg	110 – 177 kW	150 – 240 hp	6,381 kg
48	40 – 120 kg	147 – 258 kW	210 – 350 hp	7,751 kg
54	40 – 120 kg	177 – 287 kW	240 – 390 hp	8,631 kg
Number of seed coulters fertiliser coulters at 16.7 cm	s / Coulter pressure per seed coulter / fertiliser coulter	Power requirement kW	Power requirement hp	Weight
24 / 12	40 – 120 kg / up to 180 kg	88 – 125 kW	120 – 170 hp	6,091 kg
36 / 18	40 – 120 kg / up to 180 kg	118 – 184 kW	160 – 250 hp	8,881 kg
48 / 24	40 – 120 kg / up to 180 kg	162 – 265 kW	220 – 360 hp	10,101 kg
54 / 27	40 – 120 kg / up to 180 kg	184 – 294 kW	250 – 400 hp	11,161 kg

Standard mulch seed drills



Ingenious concept for every situation

The rigid mulch seed drills made by PÖTTINGER have a double row disc harrow or WAVE DISC harrow for soil preparation. The transport width is the same as the working width (3.0 m or 4.0 m).

On folding mulch seed drills made by PÖTTINGER, the three-part configuration ensures perfect ground tracking. The outer elements have plenty of freedom of movement. To achieve a road transport width of 3.0 m, the wing sections of the TERRASEM V models are folded up.

TERRASEM & TERRASEM V



Central depth adjustment for the correct working depth

- Infinitely-variable hydraulic working depth adjustment of the tillage tools
- A scale that is easily visible from the tractor cab shows the driver the set working depth of the disc harrow.
- A memory function ensures the same working depth when driving back along the next pass
- Spring-mounted edging boards are fitted as standard on both sides for a uniform surface finish.



Reliable operation thanks to NONSTOP stone protection

Reliability and durability during operation are ensured by the maintenance-free NONSTOP stone protection system. This system is mounted on rubber elements over 40 mm thick and has been proven over many years in the field.

- The clamping brackets are mounted on a thick walled box section frame.
- Specially-designed rubber elements between each wide clamping bracket and the box section provide the discs with high penetration power and prevent them from deviating to the side.

Standard mulch seed drills



High output operations

TERRASEM universal seed drills can be economically incorporated into any operating sequence and the new generation features even higher seed hopper volumes. As standard, the 3 to 6 metre-wide machines are equipped with a 3,600 litre hopper, with 4,700 litres available as an option for even longer drilling times. On the 8 and 9 metre machines, 5,600 litres are available as standard.

TERRASEM	Working width	Seed hopper volume	Seed hopper volume optional	Row spacing
3,000	3.00 m	3,600 I	4,700 l	12.5 cm / 16.7 cm
4000	4.00 m	3,600 I	4,700 l	12.5 cm / 16.7 cm
V 4000	4.00 m	3,600 I	4,700 l	12.5 cm / 16.7 cm
V 6000	6.00 m	3,600 I	4,700 l	12.5 cm / 16.7 cm
V 8000	8.00 m	5,600 I	-	12.5 cm / 16.7 cm
V 9000	9.00 m	5,600 I	-	12.5 cm / 16.7 cm

TERRASEM & TERRASEM V



Standard TERRASEM models

Rigid models TERRASEM 3000 / 4000 Folding models TERRASEM V 4000 – V 9000

Filling the seed hopper

On both fixed and folding TERRASEM models, the seed hopper can be conveniently filled in the working position using a front loader bucket or big bags.

The roll over tarpaulin cover on the machines with injector metering opens automatically when unlatched, saving space for the filling process.

coulters 12.5 cm / 16.7 cm	Pressure per coulter	Power requirement kW	Power requirement hp	Weight
24 / 18	40 – 120 kg	81 – 125 kW	110 – 170 hp	5,400 kg
32 / 24	40 – 120 kg	103 – 176 kW	140 – 240 hp	6,900 kg
32 / 24	40 – 120 kg	103 – 176 kW	140 – 240 hp	7,200 kg
48 / 36	40 – 120 kg	140 – 243 kW	190 – 330 hp	9,750 kg
64 / 48	40 – 120 kg	221 – 294 kW	300 – 400 hp	11,300 kg
72 / 54	40 – 120 kg	243 – 368 kW	330 – 500 hp	13,600 kg

FERTILIZER with direct fertilisation



TERRASEM FERTILIZER



FERTILIZER with direct fertilisation



For successful drilling

With the TERRASEM FERTILIZER, PÖTTINGER supports the growing trend towards direct fertilisation: In the face of increasing fertiliser prices, new types of fertiliser, new fertiliser regulations and environmental legislation, it pays to employ precision fertiliser management in future.

Pressurised hopper system with partitioned seed hopper

On the FERTILIZER drills, the seed hopper is divided into two parts and designed as a pressurised hopper system. The partitions are fixed at 60:40. It is also possible to fill 100 percent of the hopper with seed.

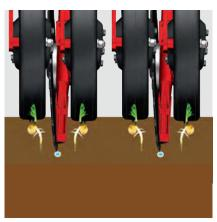
TERRASEM FERTILIZER



Convenient to use

The side access platform is also standard on FERTILIZER seed drills. During the folding sequence, the side platform folds in and out automatically.

The fertiliser placement depth is set conveniently using the hydraulics. The terminal displays the placement depth in digital form.



Simultaneous precision output

Separate metering units and distributors for fertiliser and seed. Simultaneous precision application of fertiliser and seed in a single pass. The fertiliser metering system can also be used for another seed material such as a companion crop, for example. The entire operation and monitoring of both systems is integrated into one terminal

- Fertiliser or a second type of seed material is placed in a band between each second row
- Variable placement depth down to 10 cm
- High coulter pressure and reliable penetration of the single-disc coulter.





FERTILIZER PRO fertiliser coulter for successful sowing

The flat Suffolk coulter point guarantees less soil movement to the side so that deeper penetration of the coulter is possible in hard and dry conditions.

Additional shear bolt protection avoids damage in the event of extreme stress.

Further advantages with the FERTILIZER PRO fertiliser coulter

- Flat discs with sealed bearings
- 420 mm diameter
- 25 cm or 33 cm row spacing
- Coulter pressure up to 180 kg
- Hydraulic adjustment of fertiliser placement depth
- Plenty of clearance to the side
- Unrestricted soil flow

FERTILIZER with direct fertilisation



Extremely high output with working widths of 3 to 9 metres

Using direct fertilisation allows you to apply fertiliser at the same time as drilling the seed. This enables you to achieve optimum growth conditions during the early phase of seed growth and increase the generative performance of the seed. On PÖTTINGER's TERRASEM FERTILIZER seed drills, the placement depth of fertiliser and seed can be set individually from the cab. The second metering system can also be used for other seed materials to further increase the output and cost effectiveness of the FERTILIZER machines.

TERRASEM with FERTILIZER	Working width	Seed hopper volume	Seed hopper volume optional	Row spacing
3000 FERTILIZER	3.00 m	4,200 l	5,600 l	12.5 cm / 16.7 cm
4000 FERTILIZER	4.00 m	4,200 I	5,600 l	12.5 cm / 16.7 cm
V 4000 FERTILIZER	4.00 m	4,200 I	5,600 l	12.5 cm / 16.7 cm
V 6000 FERTILIZER	6.00 m	4,200 I	5,600 I	12.5 cm / 16.7 cm
V 8000 FERTILIZER	8.00 m	5,600 l	-	12.5 cm / 16.7 cm
V 9000 FERTILIZER	9.00 m	5,600 I	-	12.5 cm / 16.7 cm

TERRASEM FERTILIZER



TERRASEM FERTILIZER with direct fertilisation or for a second seed type

Rigid FERTILIZER models: TERRASEM 3000 FERTILIZER, TERRASEM 4000 FERTILIZER

Folding models TERRASEM V 4000 FERTILIZER – V 9000 FERTILIZER

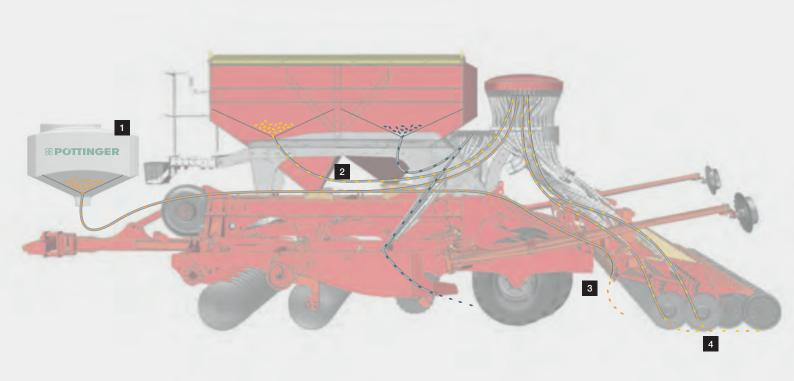
High volume seed hopper

With a hopper volume of 4,200 litres or 5,600 litres, the TERRASEM FERTILIZER models have short filling intervals.

In addition, the seed hoppers are equipped with level sensors as standard. The filling level is displayed on the terminal with centimetre precision.

coulters 12.5 cm / 16.7 cm	Number of fertiliser coulters 25 cm / 33 cm	Pressure per coulter	Power requirement kW	Power requirement hp	Weight
24 / 18	12 / 9	40 – 120 kg	99 – 132 kW	135 – 180 hp	5,600 kg
32 / 24	16 / 12	40 – 120 kg	118 – 199 kW	160 – 270 hp	7,150 kg
32 / 24	16 / 12	40 – 120 kg	118 – 199 kW	160 – 270 hp	7,900 kg
48 / 36	24 / 18	40 – 120 kg	169 – 243 kW	230 – 330 hp	10,400 kg
64 / 48	32 / 24	40 – 120 kg	220 – 368 kW	300 – 500 hp	13,000 kg
72 / 54	36 / 27	40 – 120 kg	243 – 368 kW	330 – 500 hp	15,600 kg

Cover crop sowing unit For more components in the mixture



Additional components in the mixture

The TEGOSEM 500 sowing unit enables additional components to be added to the mixture that is sown using the TERRASEM series. Space-saving, easily accessible using the loading platform, mounted in front of the seed hopper, the pneumatic sowing unit covers a wide range of applications.

- Companion crop (such as grass) sown at the same time as drilled crop
- Fertiliser or micro granules can be applied directly by the metering system as contact banding in single shoot process

Your advantages with TEGOSEM on TERRASEM at a glance:

- Seed distribution is carried out pneumatically by surface application or directly by the TERRASEM metering unit into the seed coulter
- On top of applying seed and fertiliser using the seed and fertiliser coulters, TEGOSEM can be used to apply a further component

TEGOSEM and TERRASEM working together

	Type of machine	Component	Fan drive system	Position	Hopper volume (litres)	Weight
TEGOSEM 500	All TERRASEM models	Can be retro- fitted	Hydraulic fan drive system	Drawbar	500	116 kg

TEGOSEM



Hydraulic fan drive system and metering system

- Fan speed is adjusted using a flow control valve and hydraulic pressure
- Perfect match of fan speed to each seed type
- 1 pressure line and 1 return
- Pressureless return to hopper recommended
- Two different metering shafts installed as standard to allow the sowing of large and small seeds.



² Seed flow

- The distributor is set either to distribute on the soil surface using the baffle plate, or as contact banding using the single shoot process
- Distributor flap on each side
- Easy to switch flow direction from the side





3 Distributed by baffle plate

- A baffle plate distributes seed material from eight outlets on the soil surface behind the tyre packer
- Optimum distribution of the seed
- Unaffected by crosswind due to distribution close to the ground

Depositing fertiliser as contact banding using the single shoot process

- Feeding the seed or fertiliser as contact banding directly into the TERRASEM seed stream using a diversion in the metering unit
- Optimum placement when depositing two components using the seed coulters
- Seeds cannot segregate inside the hopper

The advantages at a glance



More success with TERRASEM

The PÖTTINGER TERRASEM mulch drill concept has been engineered in detail from the drawbar to the rear harrow tines. The universal seed drills with working widths between 3 and 9 metres can be economically incorporated into any operating sequence, regardless of whether it is deployed for mulch drilling, direct drilling or conventional drilling.

Versatile applications

Thanks to a top quality compact disc harrow, an effective tyre packer chassis and optimised coulter rail, PÖTTINGER perfectly integrate seedbed preparation, consolidation and drilling. Precision seed placement is ensured thanks to the parallel-guided DUAL DISC coulters with rear depth control press wheels. These guarantee uniform placement depth and unique ground tracking.


Seedbed preparation is the cornerstone

Optimum seedbed preparation is fundamental for maximum yield at harvest. What is needed is a uniform level finish with the best mixing performance.

A two-row, low draft X-shape configuration disc harrow on the mulch drill ensures the best crumbling effect and mixing of the soil. This ensures the machine works 100 percent side pull-free.

For farms using conventional seed drill technology, PÖTTINGER also offers a high output alternative. The TERRASEM CLASSIC series operates without a disc harrow and uses an optional front board for levelling.

TERRASEM



Optimum consolidation

On all TERRASEM mulch seed drills, a combined tyre packer and chassis unit ensures the soil is properly consolidated.

In addition to the offset position of the tyre packer, the machine features optimised attachment geometry and a short, compact design. Improved manoeuvrability and smooth running at the headland and during transport are the result.

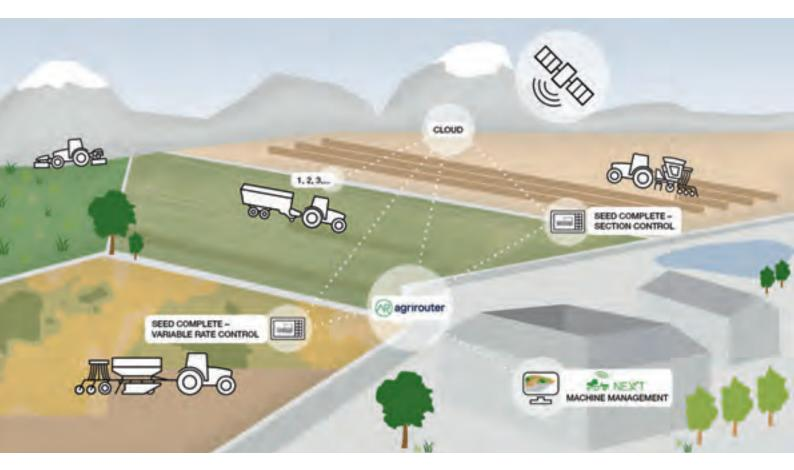
Precision drilling

The maintenance-free double-disc coulters are mounted on separate parallelograms to ensure the seed is placed at precisely the set depth.

Thanks to the large coulter offset with coulter arms of the same length, TERRASEM mulch seed drills are able to handle high volumes of harvest residues.

To achieve a uniform placement depth, all coulters are guided by large dimensioned press wheels and ground tracking is ensured over the entire working width.

Our input - your output.



Competence in the digital field makes your daily work easier

At PÖTTINGER, we offer you numerous possibilities in the field of digital agricultural technology that make your everyday work easier so that you can operate more efficiently and conveniently.

For years, our customers have benefited from intelligent control terminals and precision farming solutions for soil and seed, grassland and harvesting technology. Together with PÖTTINGER, being a modern, networked company becomes reality.


Ultimately, it's all about making your job easier and enjoying cost effective benefits through the use of intelligent technologies.

This means more convenience, time and profit.

TERRASEM – electric metering and control functions

- Pre-metering
- Electrical calibration sequence
- Infinitely adjustable seed flowrate adjustment
- Hopper level measurement
- Fan and metering shaft monitoring
- Seed library
- Seed flow sensors (optional)

Digital agricultural technology



Control system and hydraulic functions

An electrical preselect system at the control terminal enables operation of the hydraulic functions.

Straightforward preselect system

- All hydraulic functions performed by three double-acting remotes.
- Fan drive system supplied by a single-acting remote with return line or load sensing
- In addition to lifting and lowering the entire machine and adjusting the working depth of the disc harrow, all functions are controlled by a pre-select system



SEED COMPLETE – Precision farming

With SEED COMPLETE, PÖTTINGER offers a tool for your success by optimising the management of your farming operations.

With section control and variable rate control, seed rates are controlled flexibly using application maps so unnecessary overlaps are avoided. Using application maps created previously, you can focus precisely on site specific requirements to generate the highest possible yield.

- Thanks to straightforward data transfer, the actual quantities and areas processed in the field can be transmitted back to the PC in your office at any time.
- The variable seed rate is yet another way of optimising yield.



Getting the most out of your yield potential

- GPS controlled stop/start at headlands
- Differences in the soil and growth rate within a field can be taken into account during drilling.
- Site specific drilling of seeds per square metre for optimum yield
- Precision application of seed, fertiliser and spray utilising technology leads to savings on variable costs of up to 5 %.

Intelligent control





POWER CONTROL – electronic control system

The new entry-level POWER CONTROL terminal can be used to operate a wide selection of ISOBUS-capable machines made by PÖTTINGER. The most important feature is the keys that are printed with the relevant machine functions to ensure intuitive operation for both experienced and newbie drivers. More functions can be controlled and user inputs made using the 5" colour touch display. Optimised for day and night operation, the display also provides clear information on the operating status of the machine.

TERRASEM seed drills are operated fully hydraulically. The control terminal displays in digital form all the operating parameters such as the depth of the seed coulters, depth of the fertiliser coulters, coulter pressure and hopper level.

EXPERT 75 ISOBUS terminal

The PÖTTINGER EXPERT 75 ISOBUS terminal offers high flexibility and enables professional operation of all ISOBUS-compatible machines, regardless of brand.

The newly designed terminal has been expanded upwards in terms of ergonomics and intuitiveness and offers a multitude of advantages.

- High quality 5.6" TFT colour touchscreen
- Rugged, stylish synthetic casing
- Convenient single-hand operation, grip bar for secure hold.
- Double-row arrangement of command keys on the right
- Straightforward and intuitive user interface
- Edit using keys and touch-screen
- Scroll wheel with confirmation function for direct input and adjustment of set points
- Compact size does not obstruct field of vision
- Ambient light sensor and back-lit function keys

Digital agricultural technology





CCI 1200 ISOBUS terminal

In addition to the features offered by the POWER CONTROL terminal, this system also enables the control of all ISOBUS machines in your fleet, regardless of manufacturer.

- High quality 12" TFT colour touchscreen
- Straightforward and intuitive user interface
- Horizontal or vertical mounting possible
- Large display for best possible monitoring of machine functions
- Individual layout
- Function pre-select
- Seed library
- Monitor the whole machine
- The basis for SEED COMPLETE

Simultaneous display of multiple applications

- Camera image and machine functions at a glance
- Simultaneous operation of several ISOBUS machines possible

SEED COMPLETE

- CCI 1200 ISOBUS terminal in combination with the TC-GEO app (site-specific drilling) and the TC-SC app (section control) is the foundation for modern, datadriven drilling.
- SEED COMPLETE is available with or without an antenna package.

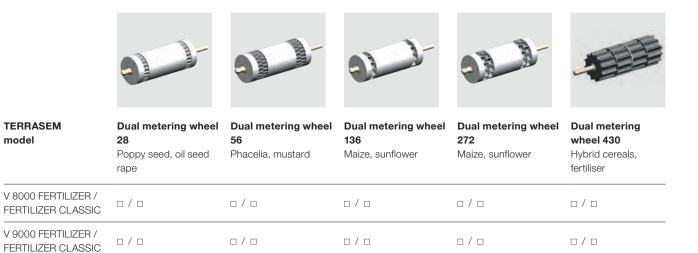
More advantages of SEED COMPLETE

- Increase in yield and cost effectiveness site-specific seed quantity / m² optimum yield for that particular location
- Take into account the differences in soil quality and yield potential within a field during sowing.
- Convenience takes stress off the driver because seed drill switches on and off automatically
- Increases efficiency and improves the cost effectiveness of the farm; saves resources
- Avoids overlaps and bare areas when drilling seed and fertiliser
- An agrirouter connection is included

Exact metering for every type of seed



TERRASEM model	Metering wheel 5 Poppy seed, oil seed rape	Metering wheel 7 Oil seed rape	Metering wheel 14 Oil seed rape, phacelia	Metering wheel 28 Phacelia, mustard	Metering wheel 68 Maize, sunflower
3000 / 3000 FERTILIZER					
4000 / 4000 FERTILIZER					
V 4000 / V 4000 FERTILIZER					
V 6000 / V 6000 FERTILIZER					
V 8000					
V 9000					



Often ordered together









Metering wheel 135 Maize, sunflower	Metering wheel 250 Hybrid cereals	Metering wheel 480 Cereals	Metering wheel 662 Beans, peas, spelt





Dual metering wheelDual metering wheel8301020 Beans, peas,Cereals, fertiliserfertiliser



Metering wheel selection app

To help you find the perfect metering wheel for your seed drill, we have developed an app: PÖTSEM. You can use this app to find the best metering wheel in just a few clicks.



Accessories



Standard machine / Radar sensor for - **b** i m e

Telescopic drawbar

Load sensing fan driva eveta

le .

Fan integrated into **Optional seed** h



FERTILIZER machine	metering system	drive system	hopper	nopper
3000 / FERTILIZER				
4000 / FERTILIZER				
V 4000 / CLASSIC FERTILIZER / CLASSIC				
V 6000 / CLASSIC FERTILIZER / CLASSIC	0/0 0/0			
V 8000 / CLASSIC FERTILIZER / CLASSIC		- / -		_/_ _/_
V 9000 / CLASSIC FERTILIZER / CLASSIC		- /-		-/- -/-



Standard machine / FERTILIZER machine seed hopper

Hydraulic auger for

Levelling paddles on coulter rail

Symmetrical asymmetrical tramline switching Half width switching



Seed flow monitoring

3000 / FERTILIZER		- / -	
4000 / FERTILIZER			
V 4000 / CLASSIC FERTILIZER / CLASSIC			
V 6000 / CLASSIC FERTILIZER / CLASSIC			
V 8000 / CLASSIC FERTILIZER / CLASSIC		- /-	
V 9000 / CLASSIC FERTILIZER / CLASSIC		- /-	

More equipment options

- Tractor independent PTO-driven hydraulic pump
- Hydraulic folding side loading platform is standard
- Special metering wheels
- Scrapers for press wheels
- Scales for calibration

Often ordered together



package











LED floodlighting **Tractor track** eradicator discs

Spring loaded tractor Front board track eradicators

Levelling board in front of tyre packer

Bout markers

		□/-	
		□/-	
□/- □/-		□/- -/-	



Tramline bout marker

row spacing

Distributor insert for Press wheels with metal rims 25 / 37.5 / 50 / 75 cm



Jockey wheels



Scrapers for packer wheels

Braking system air brakes / hydraulic brakes

			- /-	
	-	-	- /-	
	-	-	- /- - /-	
			□/- □/-	
	-	-	□/- □/-	
			□/- □/-	

Mulch seed drills



TERRASEM



Technical data

TERRASEM model	3000 / 3000 FERTILIZER	4000 / 4000 FERTILIZER	V 4000 / V 4000 FERTILIZER
Working width	3.0 m	4.0 m	4.0 m
Seed hopper volume		3,600 / 4,200	
Seed hopper volume optional		4,700 / 5,600	
Number of disc harrow discs	24	32	32
WAVE DISC row spacing	12.5 cm / 16.7 cm	12.5 cm / 16.7 cm	12.5 cm / 16.7 cm
Harrow disc diameter	510 mm	510 mm	510 mm
Disc angle	+15° to th	e direction of travel / +7	° vertical
WAVE DISC diameter	510 mm	510 mm	510 mm
Distributor heads cereals / fertiliser	1 / 1 + 1	1/1+1	1/1+1
Number of seed coulters 12.5 cm spacing	24	32	32
Number of fertiliser coulters 12.5 cm spacing	12	16	16
Number of seed coulters 16.7 cm spacing	18	24	24
Number of fertiliser coulters 16.7 cm spacing	9	12	12
Coulter disc diameter	380 mm	380 mm	380 mm
Press wheel diameter	380 mm	380 mm	380 mm
Fertiliser coulter diameter	380 mm	380 mm	380 mm
Coulter offset	320 mm	320 mm	320 mm
Pressure per seed coulter	40 – 120 kg	40 – 120 kg	40 – 120 kg
Pressure per fertiliser coulter	up to 180 kg	up to 180 kg	up to 180 kg
Length of machine		8.35 m – 10.20 m	
Transport width	3.00 m	4.00 m	3.00 m
Transport height	3.00 m	3.00 m	3.00 m
Standard filling height	2.88 m / 2.88 m	2.88 m / 2.88 m	2.88 m / 2.88 m
Optional filling height	3.20 m / 3.20 m	3.20 m / 3.20 m	3.20 m / 3.20 m
Number of packer tyres	6	8	8
Power requirement kW	81-125 / 99-132 kW	103-176 / 118-199 kW	103-176 / 118-199 kW
Power requirement hp	110-170 / 135-180 hp	140-240 / 160-270 hp	140-240 / 160-270 hp
Weight	5,400 / 5,600 kg	6,900 / 7,150 kg	7,200 / 7,900 kg

TERRASEM

V 6000 / V 6000 FERTILIZER	V 8000 / V 8000 FERTILIZER	V 9000 / V 9000 FERTILIZER
6.0 m	8.0 m	9.0 m
3,600 / 4,200	5,600 l	
4,700 / 5,600		-
48	64	72
12.5 cm / 16.7 cm	12.5 cm / 16.7 cm	12.5 cm / 16.7 cm
510 mm	510 mm	510 mm
+15°	to the direction of travel / +7 $^{\circ}$	vertical
510 mm	510 mm	510 mm
1 / 1 + 1	2/2+1	2 / 2 + 1
48	64	72
24	32	36
36	48	54
18	24	27
380 mm	380 mm	380 mm
380 mm	380 mm	380 mm
380 mm	380 mm	380 mm
320 mm	320 mm	320 mm
40 – 120 kg	40 – 120 kg	40 – 120 kg
up to 180 kg	up to 180 kg	up to 180 kg
	8.35 m – 10.20 m	
3.00 m	3.00 m	3.00 m
3.00 m	3.98 m	4.45 m
2.88 m / 2.88 m	3.20 m / 3.20 m	3.20 m / 3.20 m
3.20 m / 3.20 m	-	-
12	16	18
140-243 /	221-294 /	243-368 /
169-243 kW	221-368 kW	243-368 kW
190-330 / 230-330 hp	300-400 / 300-500 hp	330-500 / 330-500 hp
9,750 / 10,400 kg	11,300 / 13,000 kg	13,600 / 15,600 kg

MyPÖTTINGER



MyPÖTTINGER - it's easy. Anytime. Anywhere.

NEW STARTING 17/11/2021

Benefit from numerous advantages

MyPÖTTINGER is our customer portal that provides you with key information about your PÖTTINGER machines.

Get specific information and useful tips on your PÖTTINGER machines in "My machines". And find out more about the PÖTTINGER product range.

My machines

Add your PÖTTINGER machinery to "My machines" and assign a name. You will receive valuable information such as: useful tips on your machine, operating instructions, spare parts lists, maintenance information, as well as all the technical details and documentation.

Info on the product range

MyPÖTTINGER provides you with machine-specific information for all machines built starting 1997.

Scan the QR code on the machine's data plate with a smartphone or tablet or go to www.mypoettinger.com and enter the machine number from the comfort of your own home. You will immediately receive all the information on your machine, such as: instruction manuals, equipment options information, brochures, photos and videos.

ORIGINAL PARTS





CLASSIC DURASTAR DURASTAR PLUS

Rely on the original

PÖTTINGER Original Parts meet the highest demands in terms of functionality, reliability and performance. These are characteristics that PÖTTINGER is committed to delivering.

That is why we manufacture PÖTTINGER Original Parts from the highest quality materials. We ideally match each individual spare part and wear part to your machinery's overall system. This is because different soil and operating conditions often need to be taken into consideration.

He have been listening to our customers and now offer three different lines - CLASSIC, DURASTAR and DURASTAR PLUS - to make sure you have the right part to meet every requirement. Original parts are worth every cent, because know-how cannot be copied.

Your advantages

- Immediate and long-term availability.
- Maximum durability thanks to innovative production processes and the use of the highest quality materials.
- Avoidance of malfunctions due to a perfect fit.
- The best working results thanks to optimum match to the overall system of the machine.
- Save time and costs thanks to longer replacement intervals on wear parts.
- Comprehensive quality testing.
- Ongoing advancement through research and development.
- Worldwide spare parts supply.
- Attractive, competitive prices for all spare parts.

Wear parts

The CLASSIC line is for standard duty applications. With these ORIGINAL INSIDE parts we have defined the benchmark for quality, best price/ performance ratio and reliability.

DURASTAR is the innovation on the wear components market - durable, high quality, productive and reliable.

Are you used to putting your machines to work in the most extreme conditions? Then the DURASTAR PLUS line is the right choice for you.

POTTINGER



More Success with PÖTTINGER

- A family-owned company since 1871 Your reliable partner
- Specialist for arable and grassland
- Future-safe innovation for outstanding working results
- Roots in Austria at home throughout the world

Perfect, efficient sowing for the best emergence

- Tillage, consolidation and sowing combined in one seed drill, with fertilisation and sowing a companion crop available as options
- Universal applications regardless of whether mulch drilling or conventional drilling
- Guarantees unique ground tracking capability and uniform seed placement depth
- Flexibility that is more than worth the investment with IDS – the Intelligent Distribution System
- Cost effective, extremely versatile and convenient to operate

Ask for more information:

PÖTTINGER Landtechnik GmbH

Industriegelände 1 4710 Grieskirchen Austria Phone +43 7248 600-0 info@poettinger.at www.poettinger.at

Alois PÖTTINGER UK Ltd.

15 St Marks Road, Corby Northamptonshire, NN18 8AN United Kingdom Phone + 44 1536 272 220 info@pottinger.uk www.pottinger.uk

POETTINGER Canada Inc.

460 Rue Robinson Sud Granby, QC, J2G 7N6 Canada Phone +1 450 372 5595 Fax +1 866 417 1683 info@poettinger.ca www.poettinger.ca

POETTINGER US, Inc.

393 Pilot Drive Valparaiso, IN 46383 USA Phone +1 219 510 5534 Fax + 1 219 707 5412 info@poettinger.us www.poettinger.us

PÖTTINGER Australia PTY LTD

11 Efficient Drive Truganina VIC 3029 Australia Phone +61 3 8353 2770 info@poettinger.com.au www.poettinger.com.au

POETTINGER Ireland Ltd.

Glenaleamy, Powerstown Road, Clonmel, Co. Tipperary Ireland Phone +353 52 6125766 info@poettinger.ie www.poettinger.ie

Importer for New Zealand: Origin Agroup

PO Box 673, 57 Hautapu Road Cambridge New Zealand Phone +64 7 823 7582 info@originagroup.co.nz www.originagroup.co.nz

Importer for South Africa: VALTRAC

Cnr. Water & Buiten Street 9585 Parys South Africa Phone +27 56 817 7338 7308 wynn@valtrac.co.za www.valtrac.co.za

